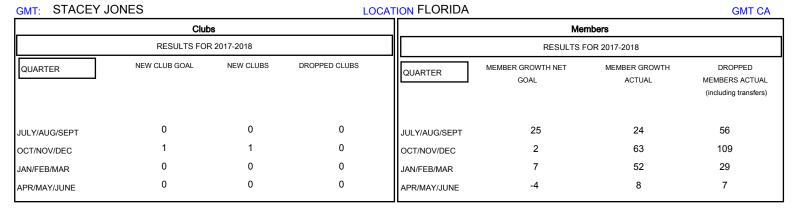
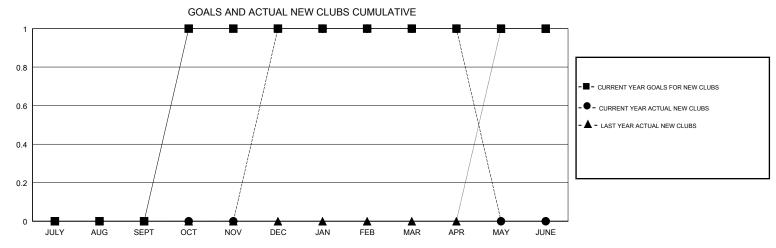


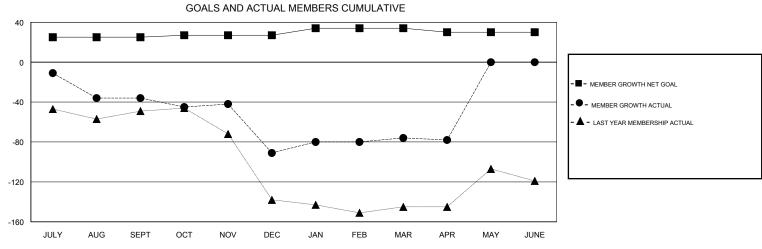
MONTHLY MEMBERSHIP PROGRESS REPORT

District 35 N

Results as of: 04/30/2018







DROPPED CLUBS: 0 DROPPED MEMBERS		27 CLUBS OF 53 ADDED 1 OR MORE NEW MEMBERS	GENDER DISTRIBUTION MALE 666 (50.76%) FEMALE 646 (49.24%) Women Percentage Fiscal Year Goal: 52%	
DECEASED	15	CLICK HERE FOR CUMULATIVE MEMBERSHIP DATA	TOTAL FAMILY UNIT MEMBERS	288
CLUB CANCELLED OTHER	0 186		FAMILY MEMBERS PAYING HALF	152
TOTAL	201		3020	